3/2-way NAMUR control valve NM-321-H

for driving single-acting rotary actuators

Technical data sheet







Product description



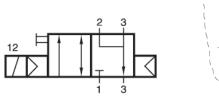
3/2-way NAMUR control valve for driving single-acting rotary actuators. The valve will be supplied assembled to the actuator, but it is also available as single component.

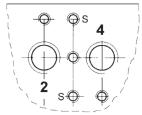
Technical data

	Technical data
Type Type of connection	piston slide valve with differential piston (air spring) flange according to NAMUR, at 2 and 3 G 1/4", at 1 and 3
Nominal width	7 mm
Operating pressure	2 to 10 bar
Temperature range	-20 °C to +70 °C, explosion proofed -10 °C to +50 °C
Protective system, - standard - explosion proof	IP65 nach VDE 0470/EN 60529 with plug for cabels ø 6–8 mm; 0,75–1 mm² EEx m II T4 casted-on with cable, cable length 3,0 m, type: H052V2V-3G1
Operating time	100 %
Materials	casing: aluminium inner parts: brass, aluminium, synthetic seals: NBR (perbunan)
Manual override	standard
Standard voltages and power consumption	standard version: 24 V/DC : 3,0 [W] 230 V/AC: 5,0 [VA] explosion proofed version (EEx m II T4): 230 V/AC: 5,1 [VA] 24 V/DC : 5,0 [W]
Characteristic features	Fastening screws, code pin and seals belong to delivery range. Valve contains an internal exhaust air recirculation (connections 3, side of actuator and line). Exhaust air throttling at connection 3 is only allowed with throttle-plate type NDPE! Order designation for throttle-plate type NDPE please request separately.



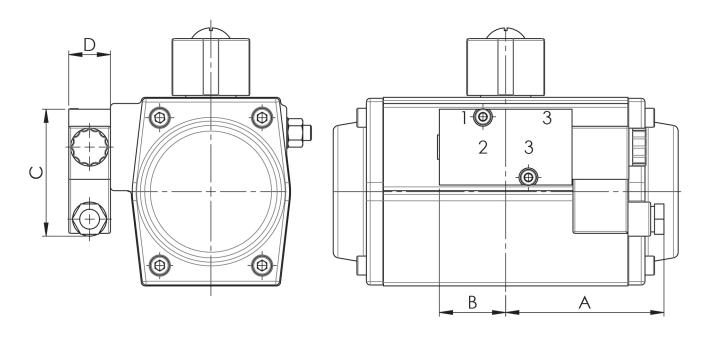
Flange picture at actuator acc. to NAMUR recommendation





Drillings "S" are provided for code thread pin that rises in a deepening of control valve. The code pin ensures attitude controlled coordination of valve connections in case of exchange.

Dimensions

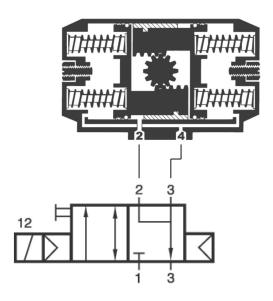


Valve version	Connection thread	DN	Α	В	С	D
Standard	1/4"	7	99	35	67	22
explosion proof	1/4"	7	99	35	67	22



Standard mounting of valves

Spring space of actuator is ventilated and deaerated by connection 3 of control valve



Information about mounting at rotary actuators

Normally mounting is done as above and as shown in picture 1 and 2. (Drive in basic position, piston inwards.) A differing assembling has to be agreed on, especially at complete mounting on valves.

Versions

Standard version	Standard version One sided electrically actuated	
Designation	DN	Operating pressure [bar]
NM-321-H-230/AC	7	1,5 bis 10
NM-321-H-24/DC	7	1,5 bis 10
NM-321-H-XX/XX	7	1,5 bis 10

Explosion proof (x) (EEx = explosion protection EEx m II T4)	One sided electrically actuated		
Designation	DN	Operating pressure [bar]	
NM-321-H-230/AC-EEX	7	1,5 bis 10	
NM-321-H-24/DC-EEX	7	1,5 bis 10	
NM-321-H-XX/XX-EEX	7	1,5 bis 10	

xx/xx = Special voltage, please indicate designation with voltage	Other valve types on request.
Explosion proof EEx ia II C T6 on request	

4

The descriptions and photographs contained in this product specification sheet are supplied by way of information only and are not binding.

bar GmbH reserves the right to carry out any technical and design improvements to its products without prior notice.

Warranty: All sales and contracts for sale are expressly conditioned on the buyer's assent to bar GmbH terms and conditions found on its website at www.bar-gmbh.de.

bar GmbH hereby objects to any term, different from or additional to bar GmbH terms, contained in any buyer communication in any form,

unless agreed to in a writing signed by an officer of bar GmbH.



bar pneumatische Steuerungssysteme GmbH
Auf der Hohl 1 • 53547 Dattenberg • Germany
Tel. +49 (0) 2644 96070 • Fax +49 (0) 2644 960735
bar-info@wattswater.com • www.bar-gmbh.de